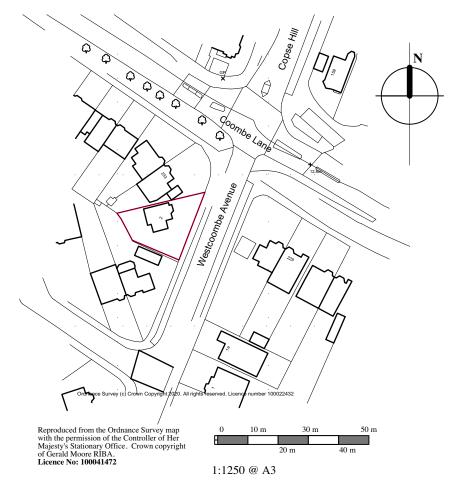
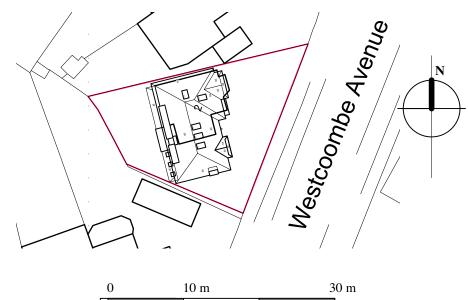
This drawing is the copyright of Gerald Moore RIBA. The contractor should check all dimensions on site. No dimensions are to be scaled from this drawing except for planning purposes. It is the contractor's responsibility to ensure that all works are in compliance with the current statutory requirements.





Block/Roof Plan [Existing] 1:500

Location Plan 1:1250



1:500 @ A3 20 m

Block/Roof Plan [Proposed] 1:500

Client:MR & MRS P LOMBAARDProject:PROPOSED EXTENSION & ALTERATIONS TO
2 WESTCOOMBE AVENUE LONDON SW20 ORQDrawing:LOCATION AND BLOCK PLANS

 G_{erald} Moore RIBA. Chartered Architect

1 Exmoor Crescent Worthing West Sussex BN13 2PL Tel: 01903 609607 Mobile: 07793 00 44 62 e-mail: contact@geraldmooreriba.co.uk
 Scales:
 1:1250, 1:500
 Date:
 MAY 2020

 Drawn:
 gm
 Drawing Size:
 A3

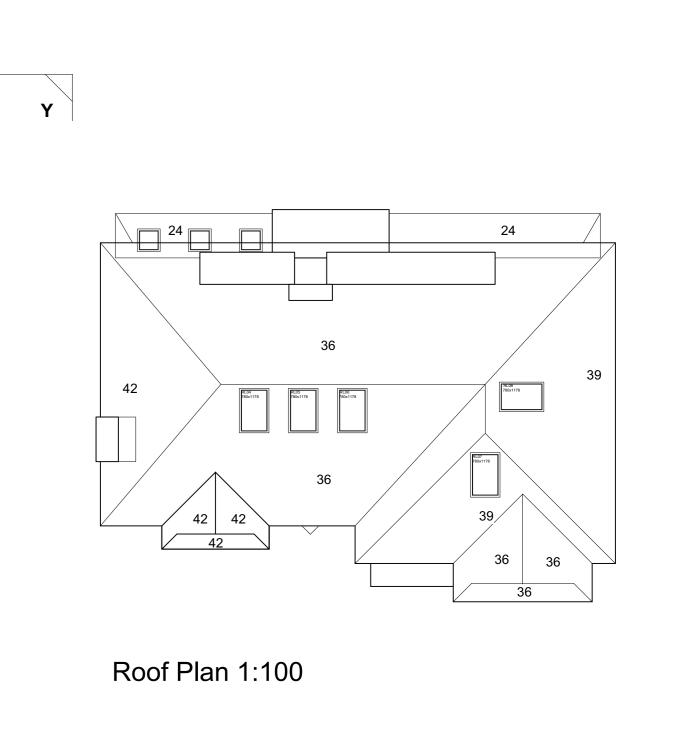
Drg No: 1628/20/BR/01

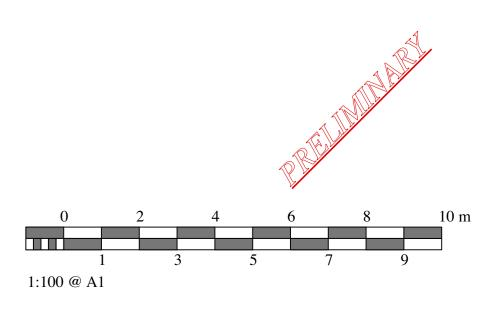
Rev Date Amend Revision



Ŷ

N.B. STRUCTURAL INFORMATION TO BE READ ALONGSIDE STRUCTURAL ENGINEER'S CALCULATIONS SHEETS & SKETCH DETAILS. ATTENTION TO BE PAID TO PADSTONE, BOLT FIXING, BASE PLATES, & GALVANIZING REQUIREMENTS





Rev Date Amend Revision Gerald Moore RIBA. Chartered Architect

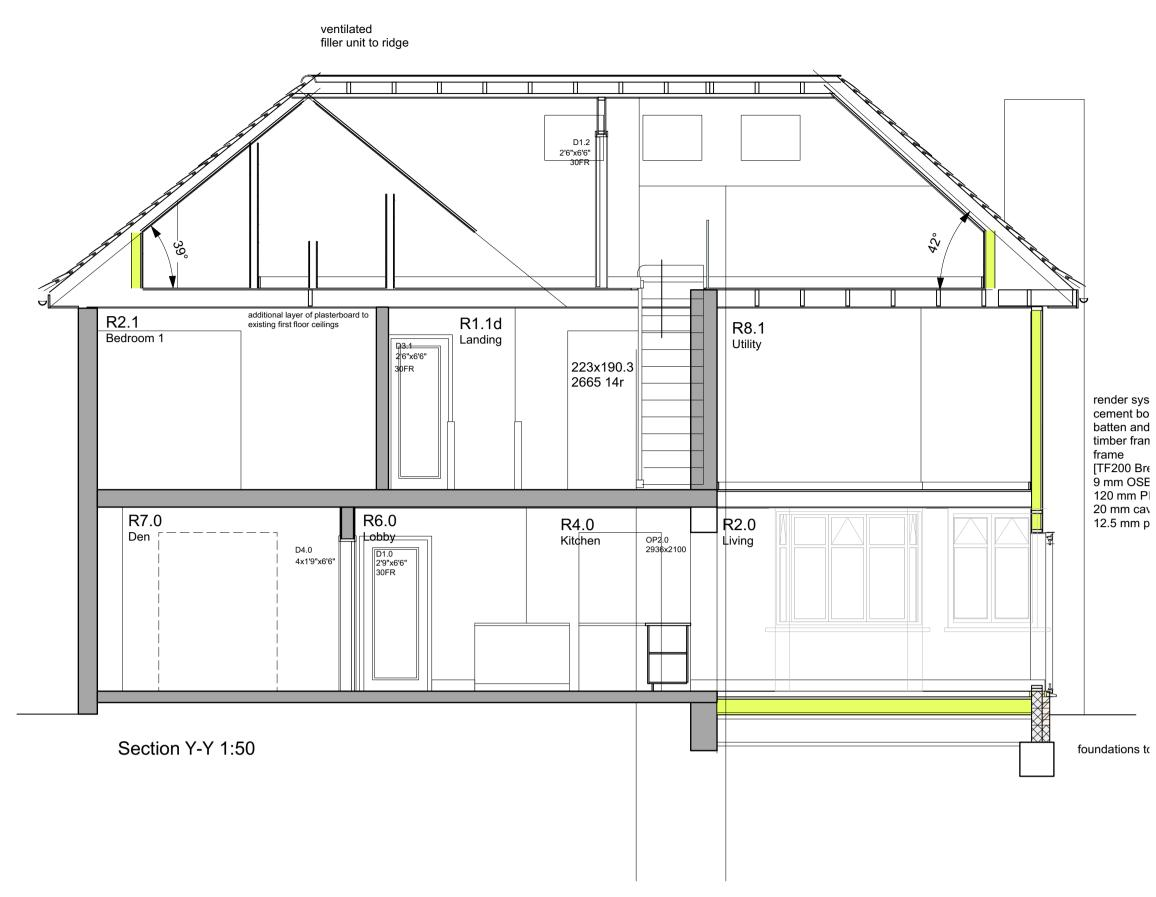
1 Exmoor Crescent Worthing West Sussex BN13 2PL

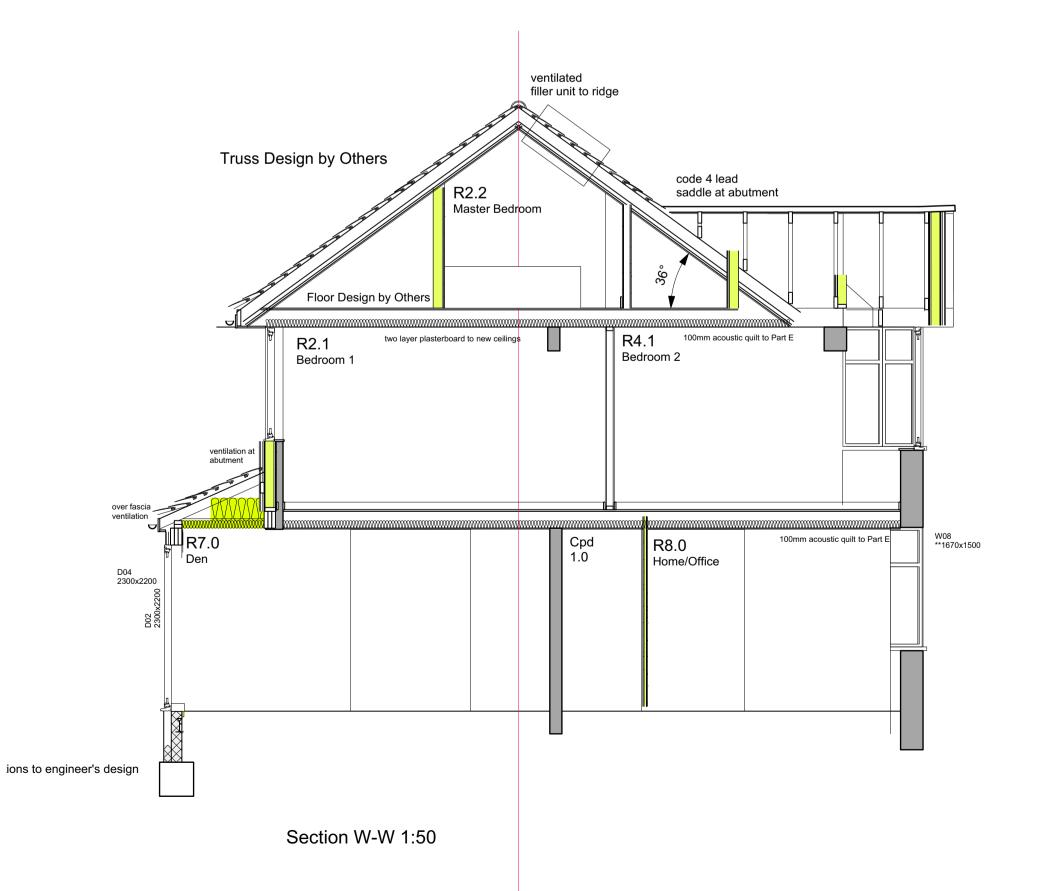
Tel: 019	03 609607	Mobile: 07793 00 44 62
www.gerald	mooreriba.co.uk	e-mail: contact@geraldmooreriba.co.uk
Client:	MR & MRS P LOME	BAARD
Project:	PROPOSED EXTEN 2 WESTCOOMBE A LONDON SW20 OR	
Drawing:	PROPOSED FLOOR	PLANS
Drg No:	1628/20/BR/0	2 SUBJECT CLEUK
Scales:	1:100, 1:50	Date MAY 2020
Drawn	am	Drwg Size: A1

This drawing is the copyright of Gerald Moore RIBA. The contractor should check all dimensions on site. No dimensions are to be scaled from this drawing except for planning purposes. It is the contractor's responsibility to ensure that all works are in compliance with the current statutory requirements.

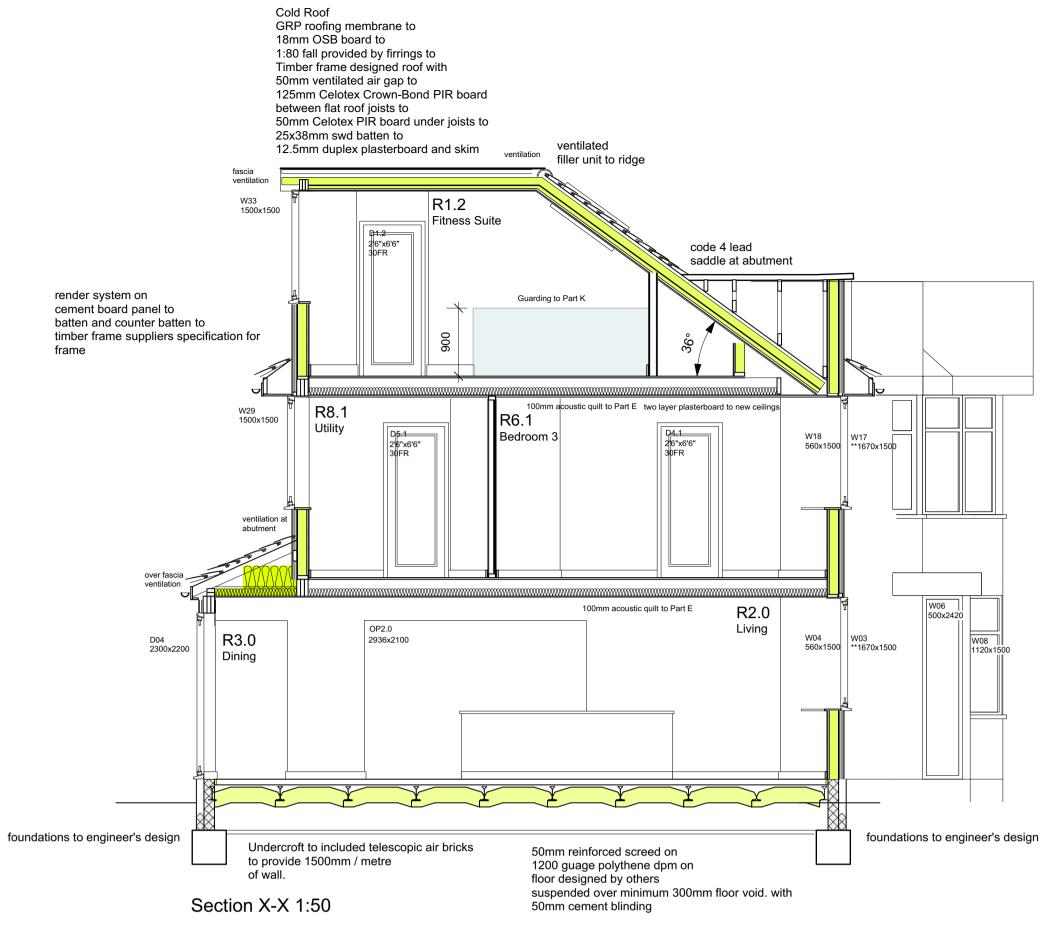
Drawn: gm

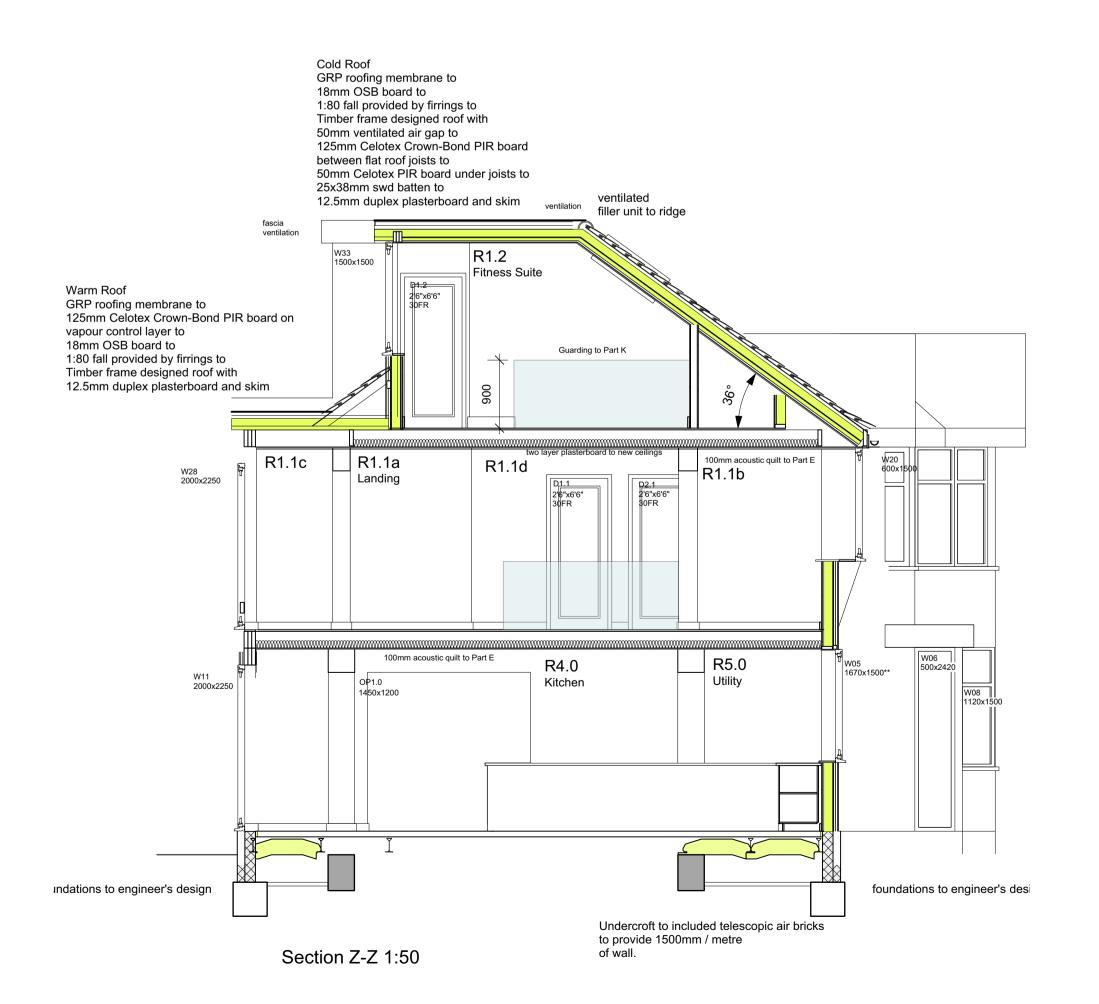
Drwg Size: A1



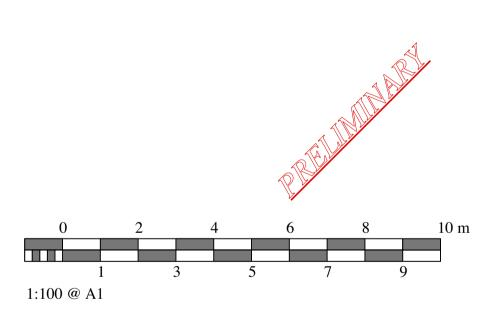








N.B. STRUCTURAL INFORMATION TO BE READ ALONGSIDE STRUCTURAL **ENGINEER'S CALCULATIONS SHEETS &** SKETCH DETAILS. ATTENTION TO BE PAID TO PADSTONE, BOLT FIXING, BASE PLATES, & GALVANIZING REQUIREMENTS



Rev Date Amend Revision

Gerald Moore RIBA. Chartered Architect

1 Exmoor Crescent Worthing West Sussex BN13 2PL

Tel: 01903 609607		Mobile: 07793 00 44 62
www.geraldmooreriba.co.uk		e-mail: contact@geraldmooreriba.co.uk
Client:	MR & MRS P LOME	BAARD
Project:	PROPOSED EXTEN 2 WESTCOOMBE A LONDON SW20 OR	
Drawing:	PROPOSED SECTIO	DNS O ALL
Drg No:	1628/20/BR/0	3 SUBJECT RECURS
Scales:	1:50	Date MAY 2020
Drawn:	gm	Drwg Size: A1

This drawing is the copyright of Gerald Moore RIBA. The contractor should check all dimensions on site. No dimensions are to be scaled from this drawing except for planning purposes. It is the contractor's responsibility to ensure that all works are in compliance with the current statutory requirements.





North Elevation [Side] 1:50



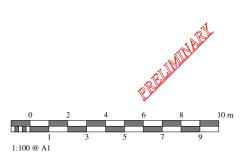


East Elevation [Front] 1:50

.

South Elevation [Side] 1:50

N.B. STRUCTURAL INFORMATION TO BE READ ALONGSIDE STRUCTURAL ENGINEER'S CALCULATIONS SHEETS & SKETCH DETAILS. ATTENTION TO BE PAID TO PADSTONE, BOLT FIXING, BASE PLATES, & GALVANIZING REQUIREMENTS

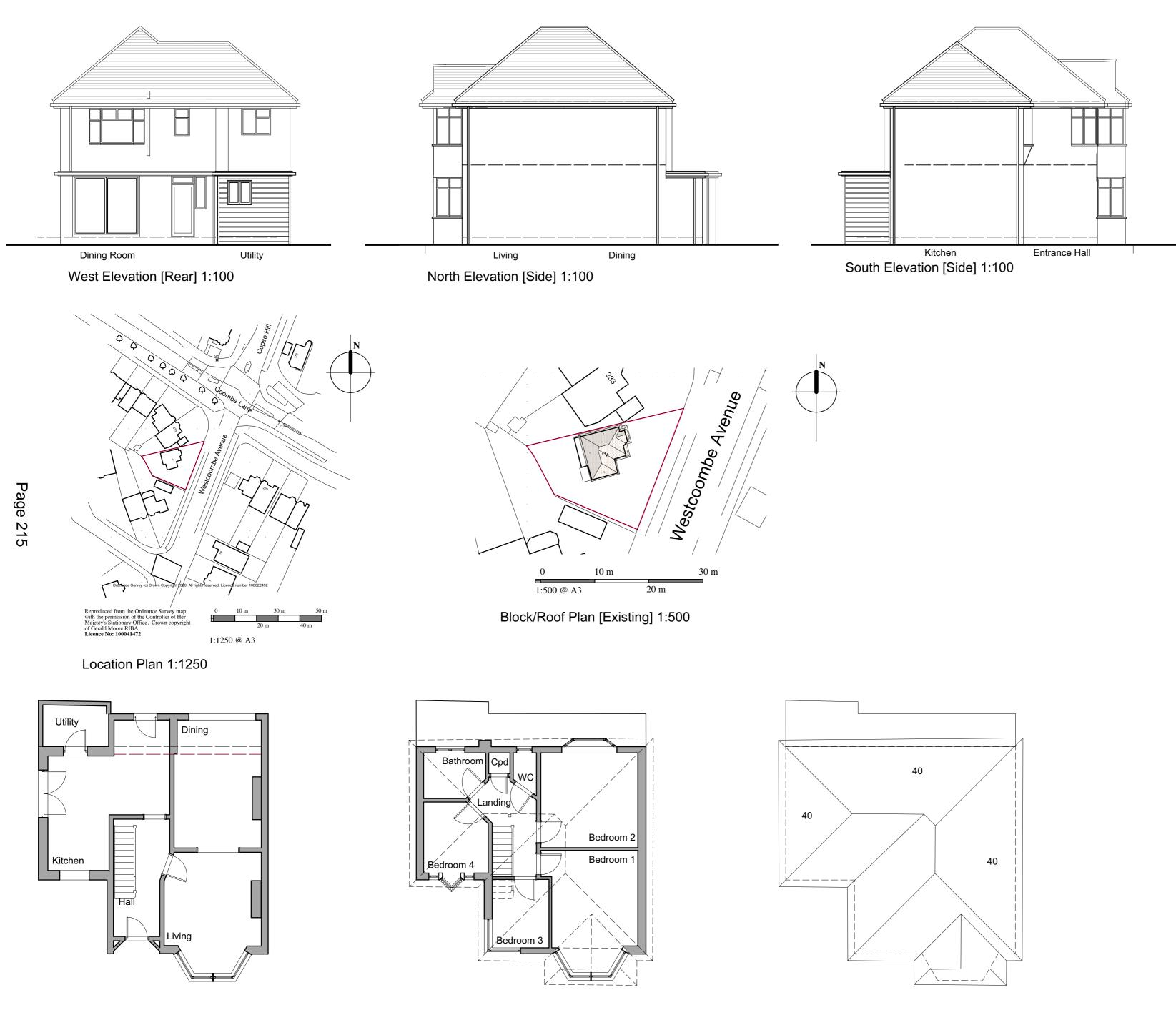


 $\overset{\text{Rev Date Amend Revision}}{G} erald M \overset{\text{Revision}}{O} ore RIBA. Chartered Architect } \\$

1 Exmoor Crescent Worthing West Sussex BN13 2PL

Tel: 01903 609607		Mobile: 07793 00 44 62
www.geraldmooreriba.co.uk		e-mail: contact@geraldmooreriba.co.uk
Client:	MR & MRS P LOME	BAARD
Project:	PROPOSED EXTEN 2 WESTCOOMBE A LONDON SW20 OR	
Drawing:	PROPOSED ELEVA	TIONS CONTROL
Drg No:	1628/20/BR/0	4 SUBJECT CULA
Scales:	1:50	Date MAY 2020
Drawn:	gm	Drwg Size: A1

This drawing is the copyright of Gerald Moore RIBA. The contractor should check all dimensions on site. No dimensions are to be scaled from this drawing except for planning purposes. It is the contractor's responsibility to ensure that all works are in compliance with the current statutory requirements.



Ground Floor Plan 1:100

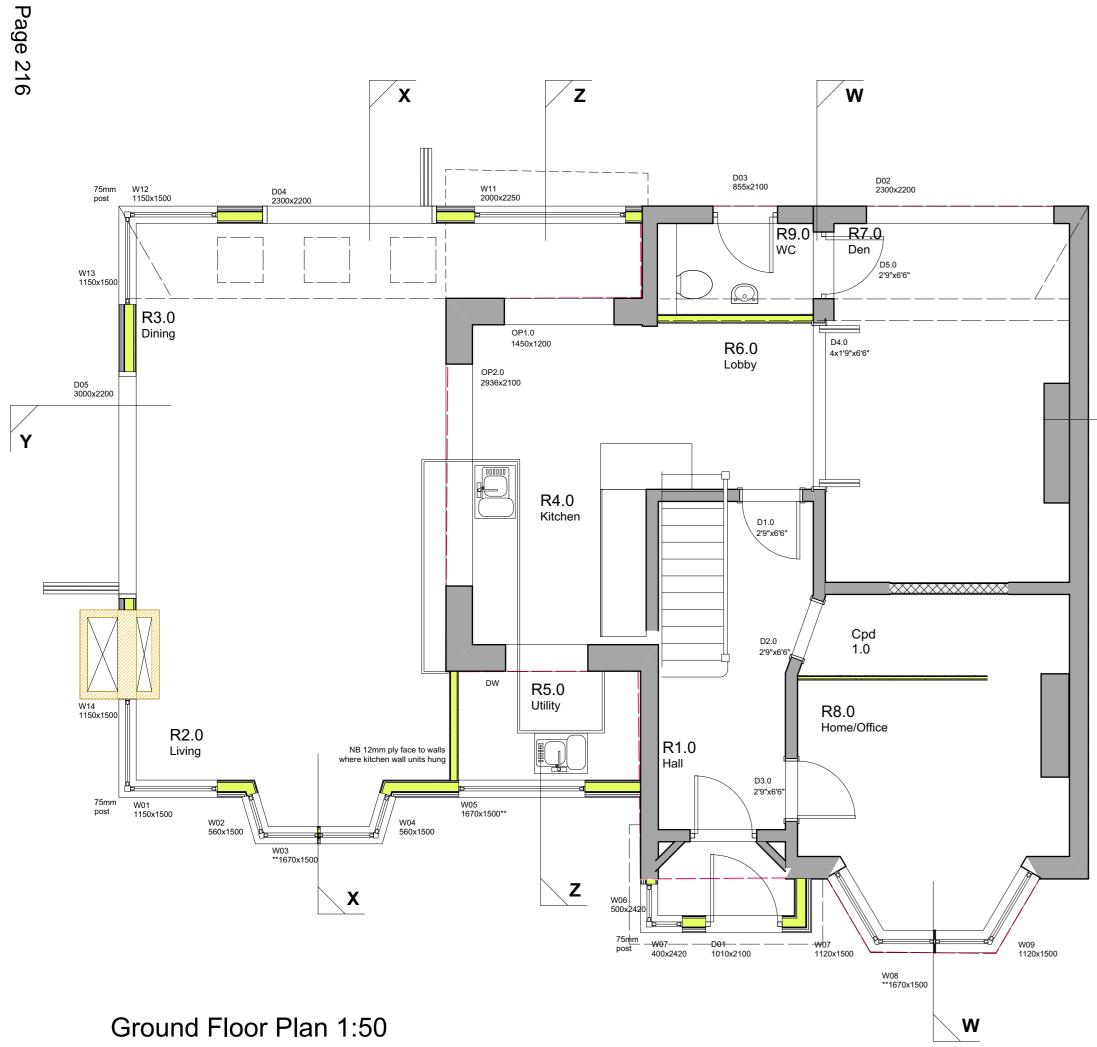


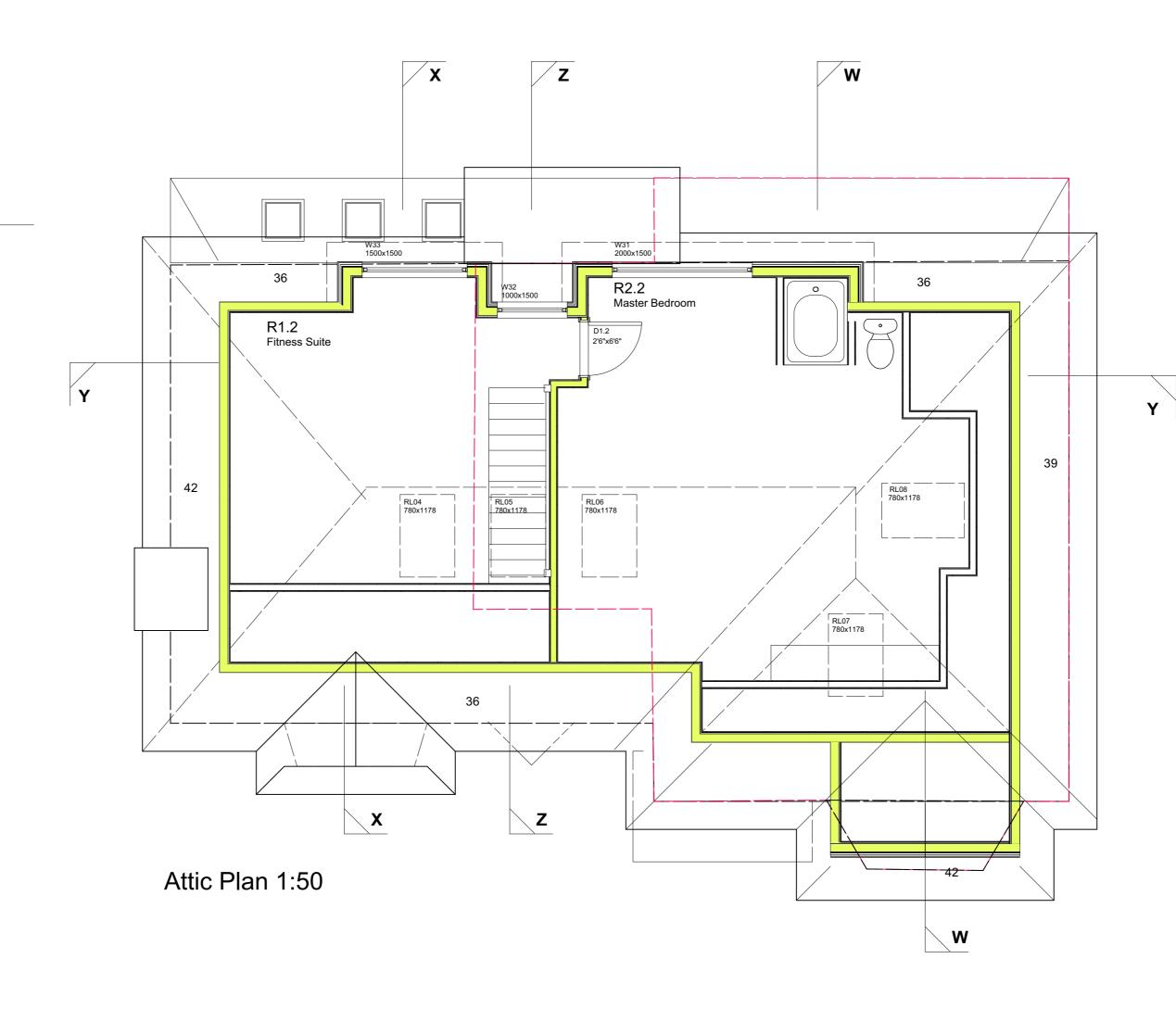
East Elevation [Front] 1:100

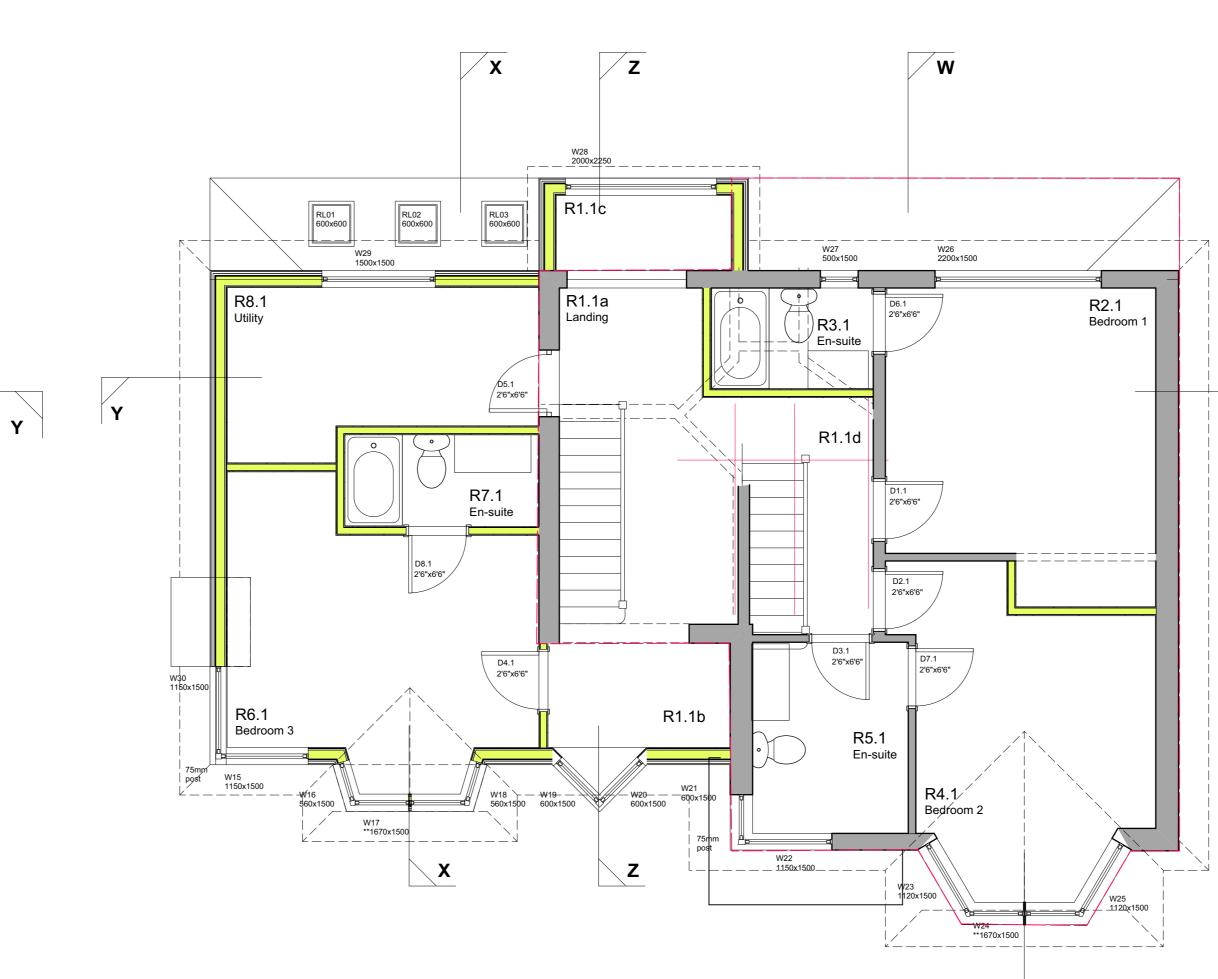




This drawing is the copyright of Gerald Moore RIBA. The contractor should check all dimensions on site. No dimensions are to be scaled from this drawing except for planning purposes. It is the contractor's responsibility to ensure that all works are in compliance with the current statutory requirements.

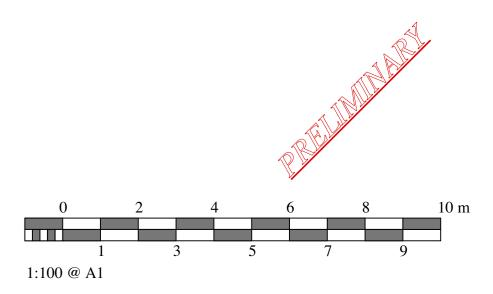






Ŷ

N.B. STRUCTURAL INFORMATION TO BE READ ALONGSIDE STRUCTURAL ENGINEER'S CALCULATIONS SHEETS & SKETCH DETAILS. ATTENTION TO BE PAID TO PADSTONE, BOLT FIXING, BASE PLATES, & GALVANIZING REQUIREMENTS



Rev Date Amend Revision Gerald Moore RIBA. Chartered Architect

1 Exmoor Crescent Worthing West Sussex BN13 2PL

Tel: 01903 609607		Mobile: 07793 00 44 62	
www.geraldmooreriba.co.uk		e-mail: contact@geraldmooreriba.co.uk	
Client:	MR & MRS P LOMB	BAARD	
Project:	PROPOSED EXTENSION & ALTERATIONS TO 2 WESTCOOMBE AVENUE LONDON SW20 ORQ		
Drawing:	PROPOSED FLOOR PLANS [GENERAL ARRANGEMENT]		
Drg No:	1628/20/GA/0	1	
Scales:	1:50	Date: JUNE 2020	
Drawn:	gm	Drwg Size: A1	

This drawing is the copyright of Gerald Moore RIBA. The contractor should check all dimensions on site. No dimensions are to be scaled from this drawing except for planning purposes. It is the contractor's responsibility to ensure that all works are in compliance with the current statutory requirements.

Drawn: gm